

University of Alaska Graduate urvey

1

Prepared for: University of Alaska


Prepared by:




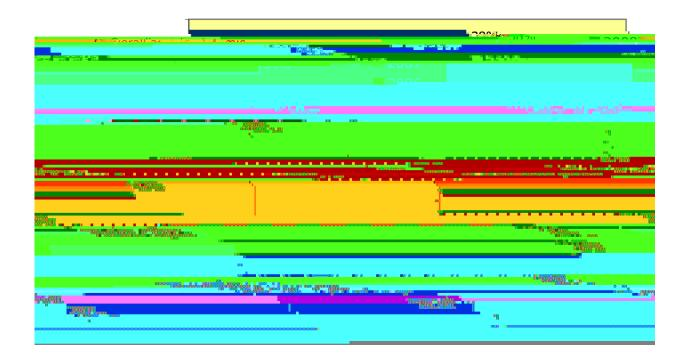
Table of Contents


Executive Summary	1
Introduction and Methodology	5
Satisfaction, ith niversity of las a	
v ctivities or and Internshi s hilev ttending v	
• urrent Em loyment	

Executive Summary











J lease tell us, hether you are very satisfied satisfied not satisfied or not at all satisfied, ith each of the follo, ing

	₹ 7	6 1	_ \	Ņ	_ V	<u>.</u>	N	S
	n. 5	no 1	n 5 3	n 5 3	n _ 5	n 31	• n	n.
verall academic ex erience	7 *				· <u>L</u>	•	•	· <u>Ł</u>
-	33%	38%	31%	35%	34%	42%	37%	40%
	49	49	50	51	46	47	49	45
νį	11	7	10	8	15	4	9	11
•	5	4	6	4	3	5	5	2
	2	2	2	2	2	3	-	2
verall education								
-	36%	41%	36%	38%	34%	45%	44%	49%
	50	47	50	49	52	45	44	45
N 1	9	6	8	7	9	4	9	4
-	3	3	4	3	3	4	3	-
	1	2	1	2	2	2	-	2
Intellectual gro, th								
	44%	50%	45%	48%	41%	50%	50%	62%
	43	40	44	42	44	38	36	30
N 1	9	6	7	7	11	6	10	6
-	2	2	2	1	2	4	5	-
	1	2	1	2	2	2	-	2
, ersonal gro th								
	47%	50%	46%	47%	47%	53%	55%	60%
	38	36	37	38	39	34	32	27
<u> </u>	12	10	13	11	9	8	12	10
-	2	2	3	1	2	3	-	-
	1	2	1	2	3	2	-	2
∠ re aration for your career¹								
	26%	36%	26%	35%	25%	36%	33%	45%
	34	37	36	39	31	36	31	31
<u> </u>	23	15	21	16	24	14	25	11
-	12	6	12	5	14	8	7	6
	4	4	3	4	6	5	1	2

Satisfaction • atings • and • and • ercentage ery Satisfied • Satisfied

		7 /			_ NN			_ V :			N S	
	n 51 <u>.</u>	n _p 5	•_ n _p 1	• n _e	n 5 3	n 5 3	n 1 5	•_ n •_5	•_ n 31	•1 n 1	• n,	n,
• ~	86%	82%	87%	85%	81%	86%	87%	80%	89%	88%	86%	85%
	88	86	88	89	86	87	85	86	90	96	88	94
7 ,	92	87	90	93	89	90	90	85	88	95	86	92
7	88	85	86	90	83	85	84	88	87	88	87	87

Di tance Education

M	roximately ho	many hours	er,	ee	did you,	or
	р .	-		4		4

	7.7	S I	_ , ,	Ŋ	_ N .		_ N S	
	n 3	n. 5	n 3	n,	•_ n 1	•_, n •1	n 5	• π
n⊠cam us								
10 _r	20%	18%	24%	17%	15%	14%	30%	35%
11 20	52	32	52	29	53	39	34	9
21 40	16	27	14	25	19	31	6	15
40 ,	10	10	6	13	10	7	30	10
∱®cam us								
10 _r	7%	9%	6%	8%	8%	12%	8%	9%
11 20	19	20	20	21	19	21	15	16
21 40	44	34	44	33	46	37	44	28
40 _I	25	37	25	38	21	29	32	48

• , • ¬ , and ,

• A/ t : 82• ¬¬, • 64• ¬¬ ¬¬ AA/ ¬¬ ¬¬ 49• ¬¬ ¬¬ BA ¬¬ .

₹•E_PS

as any of your, or related to your degree or certificate rogram B ': τ τ

	· ·	י ן	'					
	₹.	Y		Ŋ	_ N	± ∠W S		S
	n 3	n. 5	n. 3	n,	n 1	n 1	n 5	n´
	58%	62%	58%	59%	56%	64%	67%	76%
<u> </u>	41	37	41	40	42	35	31	24
7 7 1	1	1	1	1	2	1	2	-

Intern hi

as your internshi racticum coordinated through your cam us • areer Services ffice

	12	7 💉		Ŋ	٧			S
	n 3	n, 3 5	n,	n, _51	•_ n _∳ 1	€, n,•	n 3	n 35
	8%	10%	10%	10%	4%	12%	7%	2%
N	83	81	82	83	85	76	81	82
	9	9	8	6	10	12	12	16

id the internshi or racticum lead to a o offer

	7.	7 💉		N	_ N	<u>.</u>	_ N S		
	n 3	n 3 5	n,	•_ n, •_51	•_ n _∳ 1	• n, •	n 3 ₂	n 35	
	45%	46%	46%	46%	41%	45%	49%	45%	
<u>~</u>	50	50	50	51	51	47	51	52	
77	4	4	4	2	7	8	-	3	

Current E loy ent tatu

- AA ¬ A ¬ , ¬ ¬ , A ¬ , A ¬ , .
- A/ t 7 . t 70•
- A $\neg q$ $\neg q$

₹•E _F S

ing A Kno ledge and ill

- A/ t t T T T BA t A/ t T S9• T BA t .
- $\frac{\tau}{\tau}$ $\frac{A}{\tau}$ $\frac{\tau}{\tau}$ $\frac{\tau}{\tau}$ $\frac{A}{\tau}$ $\frac{\tau}{\tau}$ $\frac{\tau}{\tau}$ $\frac{A}{\tau}$ $\frac{\tau}{\tau}$ $\frac{\tau}{\tau}$ $\frac{A}{\tau}$ $\frac{\tau}{\tau}$ $\frac{\tau}{\tau}$ $\frac{\tau}{\tau}$ $\frac{A}{\tau}$ $\frac{\tau}{\tau}$ $\frac{$

₹•E_PS

Indu trie

- ¬ AA τ .
- - • A/ · .

₹•E_PS

In, hat industry are you currently em loyed

	В:	T 7	•					
	7 /	Ņ	_ >	Ņ	_ N	<u>.</u>	_ \	S
	n,	n,	n,	n,	n. 1	n. 222	• n	n,
_T "1	22%	26%	19%	22%	25%	30%	35%	48%
/	22	26	26	32	16	16	13	10
~ 1	12	14	10	15	17	11	13	19
¬ (¬¬¬, ¬¬, ¬¬)	8	8	9	8	8	8	6	4
¬¬ • ¬¬ / _т	6	3	7	3	3	4	2	-
 /	5	4	5	3	6	6	-	-
/ •	4	4	4	4	3	4	8	2
~ ~ / , ~ /	4	3	4	2	3	4	6	3
~ , ~ , ~ ~ ~ ~ ~ ~ ~ ~ ~ ~ ~ ~ ~ ~ ~ ~	3	3	3	3	3	3	7	-
-	3	2	3	2	4	2	3	5
/ _{[7} -7	2	1	2	1	3	1	-	1
<u> </u>	3	2	2	2	4	4	-	-
~ /	1	<1	1	<1	1	<1	2	-
A	1	<1	<1	<1	1	1	1	1
~ 1 , , ~1	1	<1	1	-	-	1	3	<1
*	3	2	3	1	2	4	1	6
~ ´~ `~	-	1	-	1	-	1	-	-
* ^ -	רי ויק	A• • ¬¬	₹.					

Current Jo

alary and Bene it

```
$35,001-$50,000,
                                          τ
                                         $36,000.
                                                               ($32,000,
                                                                                     $39,000
                           $38,000
                                                     ).
                                                                                          13
                                                                            $51,000,
      $16,000
                                                        $61,000,
                                                                                ¬ ($46,000),
          ($41,000), B<sub>τ</sub> ¬
                                              ¬ ($37,000),
                                                                   . ($36,000),
       • , ($34,000), ¬ A / , ¬
                                                     ($26,000).
₹•E <sub>F</sub> S
                           2007 -
                                         2008,
                                                                     $37,000
                                                                               $36,000.
          $0
                $15,000~
                                      19
                                           24 •
   $47,000 $51,000
                                                                           $19,000
                                                                                     $16,000
                                                           ~ 2006,
     AA
                                                        $38,000
                                                                  $39,000,
```

• urrent nnual Salary age II - raduates

Di iculty o Finding a Jo

* AA A A T A A T A A T (68 A 67 A).

* AA/ BA T (68 A 67 A).

* AA/ BA T (40 * A, T 28 * A).

* AA/ BA T (40 * A, T 28 * A).

₹•E_PS

a difficult did you find the rocess of getting a of τ , τ , τ , τ

	7	7 💉		_ NN _ N :		L	JN S		
	n, 5.	n 551	•_ n 3 1	•_ n 311	•_ n 1	n 1 3	• n	• n	
	25%	26%	27%	26%	19%	22%	38%	35%	
	41	39	42	42	45	35	29	33	
т	24	27	22	25	28	30	23	25	
т	5	6	6	5	5	8	3	3	
٦ / ភ	4	3	4	2	4	4	Z 1	96 9.84	

Nu er o A lication and O er

- AA/ t (6.7) BA t (9.7) A/ t (9.9).
- -, •, -, 11.6 , 7.0 -, -, -, -,

▼•E_PS

Α

- , 1.9 1.8 (¬ 2.1¬ 2006).

• an you estimate ho many o s you a lied for

C				·					
	12	7 💉		_ NN		_ N :		_ N S	
	n, 5.	•_ n,	•_ n 3 1	•3	• n 1	• n 1	• n	n 3	
NT	7%	7%	6%	6%	8%	4%	8%	21%	
٦	26	22	29	21	19	23	21	26	
\	12	12	9	13	17	11	12	11	
	23	27	22	29	24	24	26	17	
~ ~	11	16	11	17	9	16	18	8	
7	13	17	13	15	15	22	10	16	

6.5

6.8 7.9

8.6

6.8

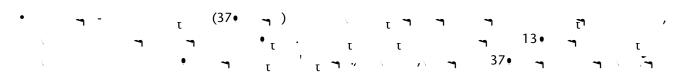
ource or Current Po ition

•	τη τ 26• τη τη 7	τ ~ η '• τ	τ ,	τ	τ / · · · · ·	η (, (25•	، بر د بر (بر	. <i></i>
•	Α τ ¬ 2• τ ¬ • ¬ , 28•	יי י יי	• τ	τ	7 7	A • ¬	\	τ Α (\ 7
•	Α τ / τ;¬ ΑΑ	τ	,	, J	, A ררר	τ ,		,	٦ A
•	BA τ	,	τ		τ 🥆 ,	η τ	/	- /	: 20

Attendance at Universities other than UA

Continuing Education

Current Enroll ent tatu




• urrent Enrollment ctivities



atal ase y e of egree


	7 1	NN	_ N :	N S
אָן degree AA, AA, AB, A, A, A, , 1, 2	36%	37%	37%	31%
N degree BA, BA, BA, BBA, B,	41	44	40	27
My h degree A, A, A, BA, A, A	19	15	21	34
ther B _N , , , , , , , , , , , , , , , , , , ,	4	4	3	8

Field o tudy





Education

τ / τ τ ⁻ η •



B A (2)





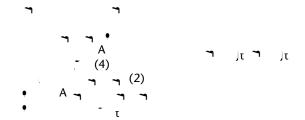
T' T' T' (2)


N S
A
A
A
A
(3)

3867 N 25.6()22. N-21.() .6()-15()1, 14.9()_t -21.() .-19()-2. N -21.(), 15()1.5(3867 N 25.6()22. N


```
(4)
            (3)
```

\dagger\d









o did yo first / ear abo t yo r c rrent position



/ at sci ool are yo attendiri (ti er Alaska ci ools


A (2)

A A

A (3)

 $()127()37.4() \xrightarrow{7} B) \boxtimes_{j} \boxtimes .1()-14. \qquad 17()1 \ 2582 + 62855()22 \ 0 \xrightarrow{7} 62 \ -2_{\tau} \ 47 \ \boxtimes .0056 \ \boxtimes (_{\tau} 61.2()19.3(_{j})-295()-2$

```
¬ (3)
     (2)
(2)
```



```
A
A
A
A T
                                           ВА
  A A A B
      (3)
  (2)
           (6)
                    (2)
                                  ¬ (2)
         (2)
¬ (10)
               (2)
      (2)
```

CHEWOW	Instrum	ont
Jui vev	IIISU UIII	ent

.

University of Alaska 2008 Graduate Opinion Survey

Welcome! Thank you for participating in the University of Alaska's annual survey of recent gradates. Your Weli. (e) 0.5 pa6/YeYY31u5 y so s G G Gaba6sa6 GeYa6 G Ga6 G Ga6 Ga6 Ga6 Ga6 minutes. Those who complete the survey will be entered into a drawing to win your choice of 10,000 Alaska Airlines miles or a \$250 Amazon.com gift certificate.

1. What campus did you graduate from?

UAA

- 01 Anchorage
- 02 Chugiak-Eagle River
- 03 Elmendorf
- 04 Fort Richardson
- 05 Kachemak Bay
- 06 Kenai Peninsula
- 07 Kodiak College
- 08 Mat-Su College
- 09 Prince William Sound Comm. College

UAF

- 10 Fairbanks
- 11 Bristol Bay
- 12 Chukchi
- 13 Interior-Aleutians
- 14 Kuskokwim
- 15 Northwest
- 16 Tanana Valley

UAS

- 17 Juneau
- 18 Ketchikan
- 19 Sitka

4. How satisfied were you with each of the following aspects of your UA experience?

	01	02	03	04	05	06
	Very dissatisfied	Dissatisfied	Neutral	Satisfied	Very satisfied	Don't know
a. Your overall academic experience	01	02	03	04	05	06
b. Your overall education	01	02	03	04	05	06
c. Your intellectual growth	01	02	03	04	05	06

7b.	Wh	y did	n't you use the Career Services Office? (Check all that apply)								
		01	Wasn't aware of office								
		02	Campus did not have an office								
		03	Not worth the time/effort								
		04	Already had job								
		05	Found job on own/through other means								
		06	No need								
		07	Other								
		08	Don't know								
8.	Did	l you	do an internship or practicum as part of your degree or certificate program?								
	01	Yes	Don't know (Skip to Q 9)								
	02	No (Skip to Q 9)									
	8a.	With	what organization?								

8b. Was your internativip\$\(\frac{1}{2} \) iWas y Was 6bi Was 6bs9.(4)- Caiie9.(4)-rvi.8(i)(ces9.(4)- Offp_(4)-e.(67692-(2m)(67)68) (3m) 14(6967)

UA 2008 Graduate Opinion Survey Final2

Was	any	of you	r work	related	to your	degree	or certifi	cate pro	gram?		

UAF

- 10 Fairbanks
- 11 Bristol Bay
- 10

	UA	S						
	17	June	au					
	18	Ketc	hikan					
	19	Sitka						
	20	Othe	er Alaska school:					
	21	Outs	side Alaska school:					
	22	Don	't know					
	25k	o. Wi	II you be pursuing a	degre	ee?			
		01	Yes	97	Don't know (Skip to Q 26)			
		02	No (Skip to Q 26)					
	250	. Wł	nat type of degree w	ill yoı	ı pursue?			
		01	Associate's (AA)	05	Certificate (CT)			
		02	Bachelor's (BA)	06	Professional license (LIC)			
		03	Master's (MA)	07	Other			
		04	Doctorate (PhD)	08	Don't know			
	250	d. In	what field of study?		01 Don't know			
26.	Wh	ich c	ategory best descri	bes y	our current annual salary or wage?			
	00	\$0;	do not currently earn a	a salaı	ry/wage			
	01							